CloudEngine 5800 Series Data Center Switches





HUAWEI TECHNOLOGIES CO., LTD.


CloudEngine 5800 Series Data Center Switches

Product Overview

Huawei CloudEngine 5800 series (CE5800 for short) switches are next-generation, high-density Gigabit Ethernet switches designed for data centers and high-end campus networks. The CE5800 hardware has an advanced architectural design with the industry's highest density of GE access ports. The CE5800 is also the first Gigabit Ethernet access switch to provide 40GE uplink ports. Using the Huawei VRP8 software platform, CE5800 switches support Transparent Interconnection of Lots of Links (TRILL) and have a high stacking capability (up to 16-member switches in a stack system). In addition, the airflow direction (frontto-back or back-to-front) can be changed. CE5800 switches can work with CE12800 switches to build an elastic, virtualized, high-quality fabric that meets the requirements of cloud-computing data centers. CE5800 switches provide high-density GE access to help enterprises build a scalable data center network platform for cloud computing. They can also be used as aggregation or access switches for enterprise campus networks.

Product Appearance

The CE5800 comes in three models.



48*GE BASE-T ports, 4*10GE SFP+ ports, 2*40GE QSFP+ ports

医白色 化合合合 化合合合合 化合合合合合

Product Characteristics

High-density GE Access

- Each CE5800 switch provides 48*GE line-speed ports, which makes future data center expansion easy.
- The CE5850 is the first GE access switch to provide 40GE uplink ports. CE5850 switches can work with CE12800 switches to build a high-performance data center network that provides 40GE access. The two 40GE uplink ports on CE5850 back up each other to improve system reliability.

Highly Reliable, High-Performance Stacking

- The industry's first 16-member stack system
 - » A stack system of 16 member switches has up to 768*GE access ports for high-density server access in a data center.
 - » Multiple stacked switches are virtualized into one logical device, making it possible to build a scalable, easy-to-manage data center network platform.
 - » A stack system separates the control plane from the data plane. This eliminates the risk of singlepoint failures and greatly improves system reliability.
- Long-distance, highly reliable stacking
 - » CE5800 switches can use either 10GE or 40GE ports as stack ports. A stack system can be established with switches in the same rack or different racks, and even over long distances.
 - » The 40GE ports of the CE5850 can set up large-capacity stack channels that enable multiple CE5800 switches to constitute a non-blocking stack system.

Vertical Virtualization Simplifies Management

- The CE5800 supports Super Virtual Fabric (SVF), which can virtualize multiple physical switches of the same or different types into one logical switch to simplify network management and improve reliability.
- SVF virtualizes multiple leaf switches into remote cards of the spine switch, making it easier to connect cables and manage devices in equipment rooms. The CE5800 switches act as leaf switches in an SVF system.
- Huawei's SVF is the first in the industry to implement local forwarding on leaf switches. When horizontal traffic dominates in a data center, SVF improves the forwarding efficiency and reduces network delay.

Large-Scale Routing Bridge, On-demand Scaling

- The CE5850 supports the TRILL protocol and can be used on a large Layer 2 TRILL network with GE/10GE servers. A TRILL network can contain more than 500 nodes, enabling flexible service deployments and large-scale Virtual Machine (VM) migrations.
- The TRILL protocol uses a routing mechanism similar to IS-IS and sets a limited Time-to-Live (TTL) value in packets to prevent Layer 2 loops. This significantly improves network stability and speeds up network convergence.
- On a TRILL network, all data flows are forwarded quickly using Shortest Path First (SPF) and Equal-cost Multi-path (ECMP) routing. SPF and ECMP avoid the suboptimal path selection problem in STP and increase link bandwidth efficiency to 100 percent.
- The CE5850 supports up to 16 TRILL-based Layer 2 equal-cost paths, greatly improving links' load balancing capabilities. The network has a fat-tree architecture that enhances expansion.

Programmable Network Device, Flexible Customization

- The CE5800 uses the Open Programmability System (OPS) embedded in the VRP8 software platform to provide programmability at the control plane.
- The OPS provides open APIs. APIs can be integrated with mainstream cloud platforms (including commercial and open cloud platforms) and third-party controllers. The OPS enables services to be flexibly customized and provides automatic management.
- Users or third-party developers can use open APIs to develop and deploy specialized network management policies to implement extension of fast service functions, automatic deployment, and intelligent management. The OPS also implements automatic operation and maintenance, and reduces management costs.
- The OPS provides seamless integration of data center service and network in addition to a serviceoriented, Software-Defined Network (SDN).

Zero Touch Provisioning, Automatic O&M

- The CE5800 supports Zero Touch Provisioning (ZTP). ZTP enables the CE5800 to automatically obtain and load version files from a USB flash drive or file server, freeing network engineers from onsite configuration or deployment. ZTP reduces labor costs and improves device deployment efficiency.
- ZTP provides built-in scripts for users through open APIs. Data center personnel can use the programming language they are familiar with, such as Python, to provide unified configuration of network devices.
- ZTP decouples configuration time of new devices from device quantity and area distribution, which improves service provisioning efficiency.

Flexible Airflow Design, High Energy Efficiency

- Flexible front-to-back/back-to-front airflow design
 - » The CE5800 uses a front-to-back/back-to-front airflow design that isolates cold air channels from hot air channels. This design meets heat dissipation requirements in data center equipment rooms.
 - » Air can flow from front to back, or back to front when different fans and power modules are used.
 - » Redundant power modules and fans can be configured to ensure uninterrupted service transmission.
- Energy-saving technology
 - » The CE5800 has energy-saving chips and can measure system power consumption in real time. Fan speeds can be adjusted dynamically based on system consumption. These energy-saving technologies reduce O&M costs and contribute to a greener data center.

Clear Indicators, Simple Maintenance

- Clear indicators
 - » Port indicators clearly show port status and port speeds.
 - » State and stack indicators on both the front and rear panels enable operators to maintain the switch from either side.
 - » CE5800 switches support remote positioning. Operators can turn on remote positioning indicators on the switches they want to maintain, so that they can find switches easily in an equipment room full of devices.
- Simple maintenance
 - » The management port, fans, and power modules are on the front panel, which facilitates device maintenance.
 - » Data ports are located at the rear, facing servers. This simplifies cabling.

Product Specifications

ltem	CE5855-48T4S2Q-EI	CE5855-24T4S2Q-EI	CE5850-48T4S2Q-HI	
Base-T ports	48	24	48	
SFP+ ports	4	4	4	
QSFP+ ports	2	2	2	
Switching capacity	336 Gbit/s	288 Gbit/s	336 Gbit/s	
Forwarding rate	252 Mpps	215 Mpps	252 Mpps	
Airflow design	Front-to-back or back-to-front			
	iStack ¹			
Device virtualization	Super Virtual Fabric (SVF) ² (CE 58	55)		
	M-LAG			
Network virtualization	TRILL (CE5855 & CE5850)			
Programmability	Open Programmability System (OPS)			
Traffic analysis				
	sFlow			
	Adding access, trunk, and hybrid interfaces to VLANs			
	Default VLAN			
VLAN	QinQ			
	MUX VLAN			
	GVRP			
ACL	ingress 9k egress 2k	ingress 4.5k egress 1k	ingress 2.25k egress 1k	
	Maximum: 64k	Maximum: 64k	Maximum: 128k	
MAC address	Dynamic learning and aging of MAC addresses			
table	Static, dynamic, and blackhole MAC address entries			
	Packet filtering based on source MAC addresses			
MAC address limiting based on ports and VLANs				

1 For details about the configuration, please see: http://support.huawei.com/onlinetoolsweb/virtual/en/dc/stack_index.html?dcb 2 For details about the configuration, please see: http://support.huawei.com/onlinetoolsweb/virtual/en/dc/svf_index.html?dcb

ltem	CE5855-48T4S2Q-EI	CE5855-24T4S2Q-EI	CE5850-48T4S2Q-HI		
ARP (Maximum)	54k	54k	16k		
ND (Maximum)	16k	16k	4k		
IPv4 FIB (Maximum)	32k	32k	16k		
IP routing	IPv4 routing protocols, such as R	IPv4 routing protocols, such as RIP, OSPF, BGP, and IS-IS			
	IPv6 routing protocols, such as R	IPng, OSPFv3, IS-ISv6, and BGP	4+		
IPv6 FIB (Maximum)	16k	16k	8k		
	IPv6 Neighbor Discovery (ND)				
IPv6	Path MTU Discovery (PMTU)				
	TCP6, ping IPv6, tracert IPv6, soc	ket IPv6, UDP6, and Raw IP6			
Multicast FIB (Maximum)	2k	2k	4k		
	IGMP, PIM-SM, PIM-DM, MSDP, and MBGP				
	IGMP snooping				
Multicast	Fast leave of multicast member interfaces				
	Multicast traffic suppression				
	Multicast VLAN				
	LACP				
	STP, RSTP, VBST, MSTP				
	BPDU protection, root protection, and loop protection				
Reliability	Smart Link and multi-instance				
Reliability	DLDP				
	ERPS (G.8032)				
	VRRP, VRRP load balancing, and BFD for VRRP				
	BFD for BGP/IS-IS/OSPF/Static route				
	Traffic classification based on Layer 2 headers, Layer 3 protocols, Layer 4 protocols, and 802.1p priority				
	Actions of ACL, CAR, re-marking, and scheduling				
QoS	Queue scheduling algorithms, including PQ, WRR, DRR, PQ+WRR, and PQ+DRR				
	Congestion avoidance mechanisms, including WRED and tail drop				
	Traffic shaping				

ltem	CE5855-48T4S2Q-EI	CE5855-24T4S2Q-EI	CE5850-48T4S2Q-HI	
	Console, Telnet, and SSH terminals			
	Network management protocols, such as SNMPv1/v2c/v3			
	File upload and download through FTP and TFTP			
Configuration and	BootROM upgrade and remote upgrade			
maintenance	802.3az Energy Efficient Ethernet (EEE)			
	Hot patches			
	User operation logs			
	Zero Touch Provisioning (ZTP)			
	802.1x authentication			
	Command line authority control based on user levels, preventing unauthorized users from using commands			
Security and	DoS, ARP, and ICMP attack defenses			
management	Port isolation, port security, and sticky MAC			
	Binding of the IP address, MAC address, interface number, and VLAN ID			
	Authentication methods, including AAA, RADIUS, and HWTACACS			
Remote Network Monitoring (RMON)				
Dimensions (W x D x H)	442 mm x 420 mm x 43.6 mm			
Weight (fully loaded)	8.4 kg (18.5 lb)	8.1 kg (17.8 lb)	8.8 kg (19.4 lb)	
Environmental parameters	Operating temperature: 0°C to 40°C (32°F to 104°F) (0 m to 1,800 m) Storage temperature: -40°C to +70°C (-40°F to 158°F) Relative humidity: 5% RH to 95% RH, non-condensing			
Operating	AC: 90 V to 264 V AC: 90 V to		AC: 90 V to 290 V	
voltage	DC: -38.4 V to -72 V			
Maximum power consumption	103 W	75 W	131 W	

Ordering Information

			-	
M	ai	in'	tra	me

CE5850-HI-B00	CE5850-48T4S2Q-HI Switch (2*150W AC Power Module, 2*FAN Box, Port side exhaust)	
CE5855-48T4S2Q-EI	CE5855-48T4S2Q-EI Switch (48-Port GE RJ45,4-Port 10GE SFP+,2-Port 40G QSFP+, Without Fan and Power Module)	
CE5855-24T4S2Q-EI	CE5855-24T4S2Q-EI Switch (24-Port GE RJ45,4-Port 10GE SFP+,2-Port 40G QSFP+, Without Fan and Power Module)	
CE5850-48T4S2Q-HI	CE5850-48T4S2Q-HI Switch (48-Port GE RJ45,4-Port 10GE SFP+,2-Port 40G QSFP+, Without Fan and Power Module)	

Fan box

Part Number	Product Description	Support Product
FAN-40EA-F	Fan box (EA, Front to Back, FAN panel side intake)	CE5850-48T4S2Q-HI
FAN-40EA-B	Fan box (EA, Back to Front, FAN panel side exhaust)	CE5850-48T4S2Q-HI
FAN-040A-F	Fan box(F,FAN panel side exhaust)	CE5855-48T4S2Q-EI CE5855-24T4S2Q-EI
FAN-040A-B	Fan box(B,FAN panel side exhaust)	CE5855-48T4S2Q-EI CE5855-24T4S2Q-EI

Power

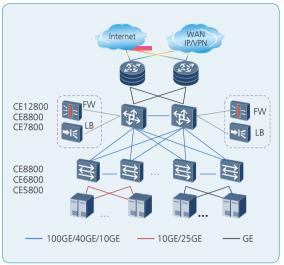
Part Number	Product Description	Support Product
PAC-150WA	150W AC Power Module (No Fan)	CE5850-48T4S2Q-HI
ESOW2PSA0150	150W AC Power Module(Black)	CE5855-48T4S2Q-EI, CE5855-24T4S2Q-EI
PDC-350WA-F	350W DC Power Module (Front to Back, Power panel side intake)	CE5850-48T4S2Q-HI, CE5855-48T4S2Q-EI, CE5855-24T4S2Q-EI
PDC-350WA-B	350W DC Power Module (Back to Front, Power panel side exhaust)	CE5850-48T4S2Q-HI, CE5855-48T4S2Q-EI, CE5855-24T4S2Q-EI

Networking and Application

Data Center Applications

On a typical data center network, CE12800/ CE8800/CE7800 switches work as core switches, whereas CE8800/CE6800/CE5800 switches work as ToR switches and connect to the core switches using 100GE/40GE/10GE ports. These switches a fabric protocol, such as CSS or M-LAG, to establish a non-blocking large Layer 2 network, which allows large-scale VM migrations and flexible service deployments.

Note: CSS and M-LAG can be also used on campus networks to support flexible service deployments in different service areas.

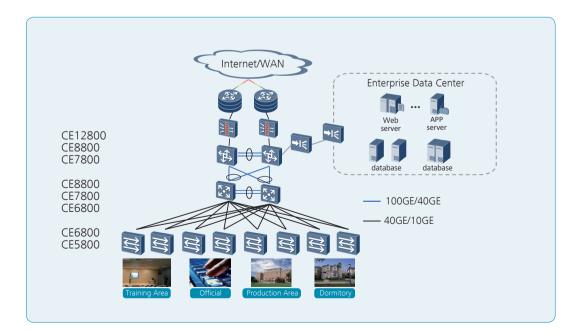


Campus Network Applications

CE5800 switches can be used as aggregation or access switches on a campus network. Their high-density, line-speed GE ports, unique 40GE uplink ports, and high stacking capabilities can meet the ever-increasing demand for network bandwidth. CE5800 switches are cost-effective campus network switches, thanks to their extensive service features and innovative energy-saving technologies.

On a typical campus network, multiple CE12800/CE8800/CE7800 switches are virtualized into a logical core switch using CSS or iStack technology. Multiple CE8800/CE7800/CE6800 switches at the aggregation layer form a logical switch using iStack technology. CSS and iStack improve network reliability and simplify network management. At the access layer, CE6800/CE5800 switches are virtualized with CloudFabric technology, such as SVF or M-LAG (vertical virtualization), to provide high-density line-rate ports.

Note: CSS, iStack, SVF, and M-LAG are also widely used in data centers to facilitate network management.



Copyright $\ensuremath{\textcircled{}}$ Huawei Technologies Co., Ltd. 2017. All rights reserved.

No part of this document may be reproduced or transmitted in any form or by any means without prior written consent of Huawei Technologies Co., Ltd.

Trademark Notice

HUAWEI, and **We** are trademarks or registered trademarks of Huawei Technologies Co., Ltd. Other trademarks, product, service and company names mentioned are the property of their respective owners.

General Disclaimer

The information in this document may contain predictive statements including, without limitation, statements regarding the future financial and operating results, future product portfolio, new technology, etc. There are a number of factors that could cause actual results and developments to differ materially from those expressed or implied in the predictive statements. Therefore, such information is provided for reference purpose only and constitutes neither an offer nor an acceptance. Huawei may change the information at any time without notice.

HUAWEI TECHNOLOGIES CO.,LTD. Huawei Industrial Base Bantian Longgang Shenzhen 518129,P.R.China Tel: +86 755 28780808